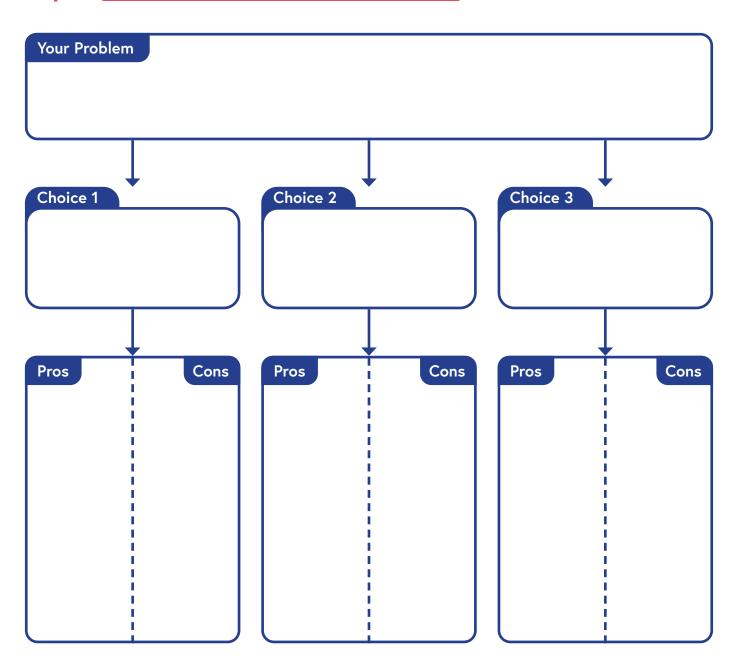
PROBLEM / SOLUTION DIAGRAM

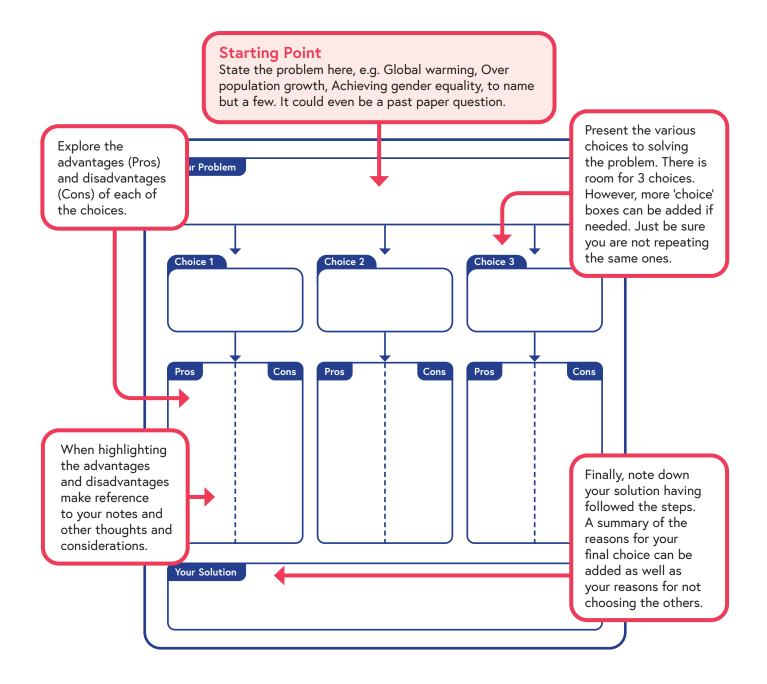
Topic:



Your Solution	n		



PROBLEM / SOLUTION DIAGRAM



PURPOSE

This method can be used by students to explore various choices (and options) to solving a problem.

It allows each possible approach to be analysed by looking at the 'pros' and 'cons' before presenting a final evidence-based conclusion. It supports the writing of essays or extended pieces of writing.

QUICK TIP

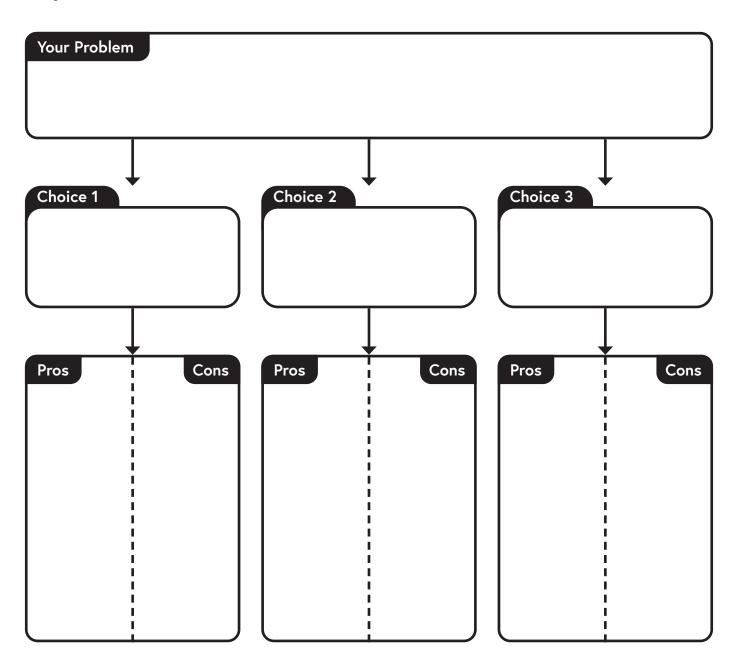
Try completing the diagram with someone else from you class. You can both agree the choices available and then one of you can consider the 'Pros' and the other the 'Cons'. Then, debate the solution.





PROBLEM / SOLUTION DIAGRAM

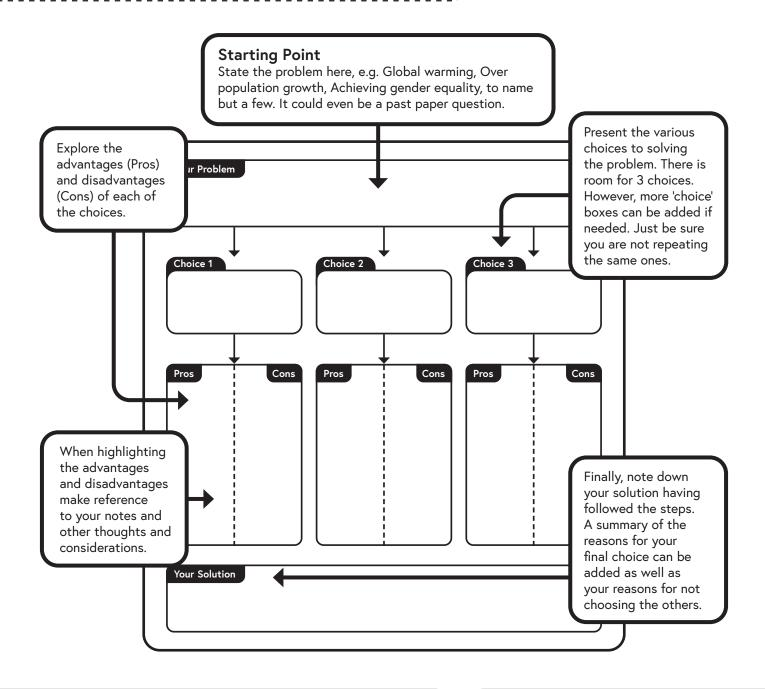
Topic:



Your Solution		



PROBLEM / SOLUTION DIAGRAM



PURPOSE

This method can be used by students to explore various choices (and options) to solving a problem.

It allows each possible approach to be analysed by looking at the 'pros' and 'cons' before presenting a final evidence-based conclusion. It supports the writing of essays or extended pieces of writing.

QUICK TIP

Try completing the diagram with someone else from you class. You can both agree the choices available and then one of you can consider the 'Pros' and the other the 'Cons'. Then, debate the solution.



