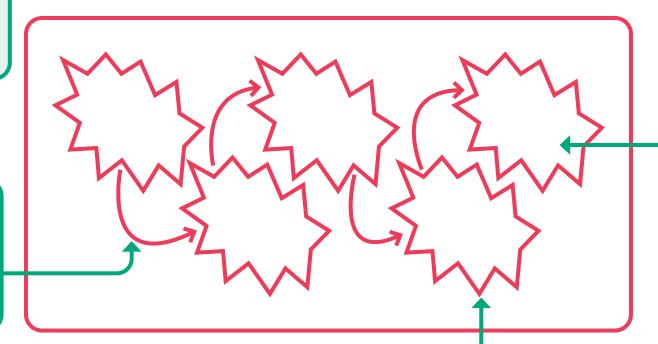


LEARN SPARK RECOMMENDED STUDY TOOLS

BLOCKCHAIN

Starting Point Choose your process/ progress/ chain of events and review your notes to decide on key points to include on your blockchain.

The **connected shapes** follow the order of the **arrows** to show the **chronological** steps in the process, in the progression or the explanation of the chain of events.



PURPOSE

This method can be used by students to visually represent a process, progression or a set of instructions that they need to learn. It allows them to break down the different steps or pieces of information in order to chunk the learning.

QUICK TIP

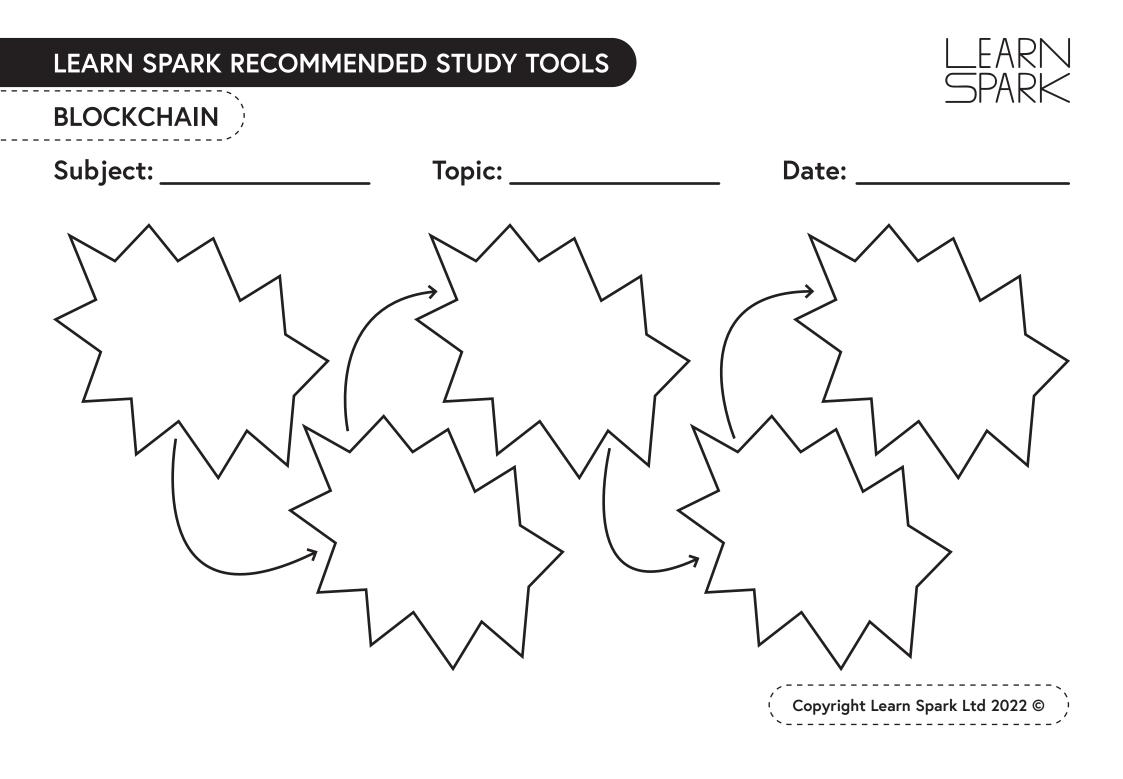
Include illustrations, shapes, colours and even animations to make blockchains more interesting. LEARN SPARK

TOP TIP: You can use your Blockchain as a quiz tool as well as for notetaking. Include questions / fill in the blanks along your chain to test your **recall**.

You can have as many or as few connected shapes as you need. Some of your connected shapes may have other connections off it to have further detail / examples.

Use the **connected shapes** to make a note of the **key information** in the process / progress / chain of events. Try to stick to **key words** and **brief** explanations.

Copyright Learn Spark Ltd 2022 ©

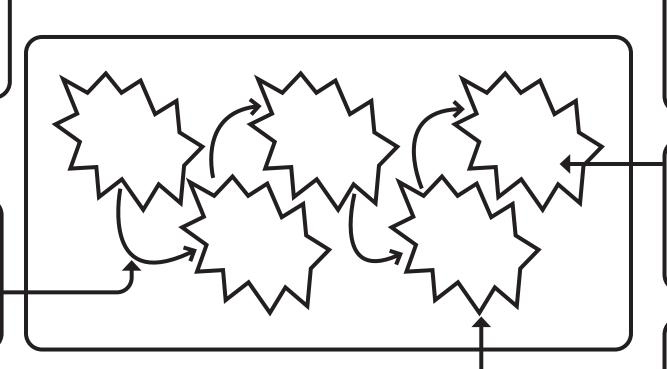


LEARN SPARK RECOMMENDED STUDY TOOLS

BLOCKCHAIN

Starting Point Choose your process/ progress/ chain of events and review your notes to decide on key points to include on your blockchain.

The **connected shapes** follow the order of the **arrows** to show the **chronological** steps in the process, in the progression or the explanation of the chain of events.



PURPOSE

This method can be used by students to visually represent a process, progression or a set of instructions that they need to learn. It allows them to break down the different steps or pieces of information in order to chunk the learning.

QUICK TIP

Include illustrations, shapes, colours and even animations to make blockchains more interesting. LEARN SPARK

TOP TIP: You can use your Blockchain as a quiz tool as well as for notetaking. Include questions / fill in the blanks along your chain to test your **recall**.

You can have **as many or as few** connected shapes as you need. Some of your connected shapes may have other connections off it to have **further detail / examples.**

Use the **connected shapes** to make a note of the **key information** in the process / progress / chain of events. Try to stick to **key words** and **brief** explanations.

Copyright Learn Spark Ltd 2022 ©